

## Port & Company<sup>®</sup> Youth Long Sleeve Core Cotton Tee. PC54YLS

An indispensable t-shirt in our classic silhouette-with a very friendly price.

- 5.4-ounce, 100% cotton
- 90/10 cotton/poly (Athletic Heather)

 50/50 cotton/poly (Dark Heather Grey, Heather Navy, Neon Pink)

1x1 rib knit cuffs

 Please note: This product is transitioning from heat transfer labels to tear-away labels. Your order may contain a combination of both labels.

#### CARE INSTRUCTIONS

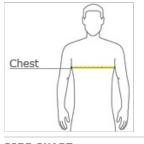
Machine wash cold, inside out with like colors, only non-chlorine bleach when needed. Tumble dry medium. Medium/hot iron, do not iron decoration.





#### back

#### **HOW TO MEASURE**



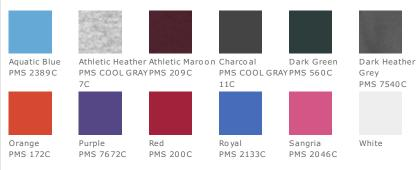
#### CHEST WIDTH

Measure under the arm and around the fullest part of the chest with arms down, keeping tape horizontal.

#### SIZE CHART

	XS	S	М	L	XL
Size	4	6/8	10/12	14/16	18/20
Chest	25-26	26-28	28-30	30-32	32-35

#### COLOR INFORMATION





PMS 2379C

Yellow

PMS 127C

Jet Black Kelly PMS NTR BLACK PMS 340C C





Lime

Navy PMS 2380C

PMS 367C PI

# PORT & COMPANY

A no-frills t-shirt in our classic silhouette-with a very friendly price.

- 5.4-ounce, 100% cotton
- 98/2 cotton/poly (Ash)
- 90/10 cotton/poly (Athletic Heather)
- 50/50 cotton/poly (Dark Heather Grey, Heather Navy)
- 1x1 rib knit cuffs

Please note: This product is transitioning from heat transfer labels to tear-away labels. Your order may contain a combination of both labels. CARE INSTRUCTIONS

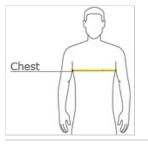
Machine wash cold, inside out with like colors. Only non-chlorine bleach when needed. Tumble dry medium, medium/hot iron. Do not iron decoration.

front

Long Sleeve Core Cotton Tee. PC54LS



#### **HOW TO MEASURE**



### CHEST WIDTH

Measure under the arm and around the fullest part of the chest with arms down, keeping tape horizontal.

#### SIZE CHART

	S	М	L	XL	2XL	3XL	4XL
Chest	35-37	38-40	41-43	44-46	47-49	50-53	54-57

#### **COLOR INFORMATION**





PMS 137C

PMS 2379C

White



Sangria PMS 2046C





Kelly PMS NTR BLACK PMS 340C



Yellow PMS 127C



Heather Navy Jet Black





# PORT & COMPANY



## Youth Core Fleece Pullover Hooded Sweatshirt, PC90YH

Cozy sweats in our core weight.

- 7.8-ounce, 50/50 cotton/poly fleece
- Air jet yarn for a soft, pill-resistant finish
- No drawcord at hood

Due to the nature of 50/50 cotton/polyester neon fabrics, special care must be taken throughout the printing process.

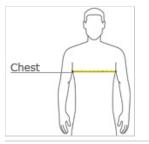
#### CARE INSTRUCTIONS

Machine wash cold, inside out, with like colors. Only non-chlorine bleach when needed. Tumble dry medium. Medium-hot iron. Do not iron decoration.





HOW TO MEASURE



### CHEST WIDTH

Measure under the arm and around the fullest part of the chest with arms down, keeping tape horizontal.

#### SIZE CHART

PMS 2133 C

	XS	S	Μ	L	XL
Size	4	6/8	10/12	14/16	18/20
Chest	25-26	26-28	28-30	30-32	32-35

#### COLOR INFORMATION



PMS 2046C


PMS 2185C

PMS WHITE









Neon Pink

PMS 926C

Neon Yellow PMS 379C





Heather Navy PMS 2379C



PMS NTR BLACK

Red PMS 200C



Graphite

Heather



# PORT & COMPANY



Core Fleece Pullover Hooded Sweatshirt. PC78H

Cozy sweats in our core weight.


- 7.8-ounce, 50/50 cotton/poly fleece
- Air jet yarn for a soft, pill-resistant finish

Due to the nature of 50/50 cotton/polyester neon fabrics, special care must be taken throughout the printing process.

#### CARE INSTRUCTIONS

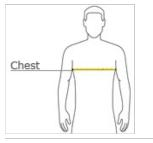
Machine wash cold, inside out with like colors. Only non-chlorine bleach, when needed. Tumble dry low. Do not iron.





back

HOW TO MEASURE



#### CHEST WIDTH

Measure under the arm and around the fullest part of the chest with arms down, keeping tape horizontal.

SIZE CHART

	S	М	L	XL	2XL	3XL	4XL
Chest	35-37	38-40	41-43	44-46	47-49	50-53	54-57

#### COLOR INFORMATION

Aquatic Blue	Ash	Athletic Heathe	er Candy Pink	Cardinal	Carolina Blue	Charcoal	Clover Green	Dark Chocolate	Dark Green	Dark Heather
PMS 2389C	PMS COOL GR/	AYPMS COOL GRA	AYPMS 189C	PMS 7638C	PMS 7682C	PMS COOL GRA	YPMS 347C	Brown	PMS 560C	Grey
	3C	7C				11C		PMS 412C		PMS 7540C
Gold	Graphite	Heather Athlet	ic Heather Dark	Heather Navy	Heather Purple	Heather Red	Heather Royal	Heather Sangria	a Jet Black	Kelly
PMS 137C	Heather	Maroon	Chocolate	PMS 2379C	PMS 7672C	PMS 703C	PMS 7684C	PMS 2046C	PMS NTR BLACK	PMS 340C
		PMS 7644C	Brown						С	
Light Blue	Lime	Maroon	Medium Grey	Natural	Navy	Neon Blue	Neon Green	Neon Orange	Neon Pink	Neon Yellow
PMS 278C	PMS 367C	PMS 490C	PMS 2332 C	PMS 9185C	PMS 2380C	PMS 801C	PMS 902C	PMS 811C	PMS 926C	PMS NO MATCH
					a starter				6	
Olive	Orange	Purple	Red	Ro ya l	Sand	Sangria	Sapphire	Silver	Steel Blue	Teal

## SPORT-TEK

This lightweight pullover locks in color and wicks moisture. It's versatile enough for year-round wear.

Sport-Tek<sup>®</sup> Youth PosiCharge<sup>®</sup> Competitor <sup>™</sup> 1/4-Zip Pullover. YST357

- 3.8-ounce, 100% polyester interlock with
  PosiCharge technology
- Tear-away removable label
- Cadet collar
- Reverse coil zipper
- Set-in sleeves
- Open cuffs and hem

### CARE INSTRUCTIONS

Machine wash cold with like colors: only nonchlorine bleached when needed, tumble dry low, do not use fabric softener, remove promptly, cool iron if necessary, do not dry clean.

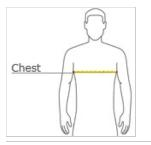


front



back

#### **HOW TO MEASURE**



#### CHEST WIDTH

Measure under the arm and around the fullest part of the chest with arms down, keeping tape horizontal.

#### SIZE CHART

	XS	S	Μ	L	XL
Size	4/5	6/8	10/12	14/16	18/20
Chest	22-24	25-27	28-30	30-32	32-34

#### COLOR INFORMATION





BlackGrey ConcreteIron GreyTrue NavyPMS NTR BLACKPMS COOL GRAY PMS 7540CPMS 533CC10C

True Royal PMS 7686C

## SPORT-TEK

# Sport-Tek<sup>®</sup> PosiCharge<sup>®</sup> Competitor<sup>™</sup> 1/4-Zip Pullover. ST357

This lightweight pullover locks in color and wicks moisture. It's versatile enough for year-round wear.

- 3.8-ounce, 100% polyester interlock with PosiCharge technology
- Removable tag for comfort and relabeling
- Cadet collar
- Reverse coil zipper
- Set-in sleeves
- Open cuffs and hem

#### CARE INSTRUCTIONS

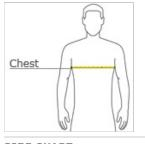
Machine wash cold with like colors. Do not bleach. Do not use fabric softener. Tumble dry low. Remove promptly. Cool iron if needed. Do not dry clean





back

#### **HOW TO MEASURE**



#### CHEST WIDTH

Measure under the arm and around the fullest part of the chest with arms down, keeping tape horizontal.


#### SIZE CHART

	XS	S	М	L	XL	2XL	3XL	4XL
Chest	32-34	35-37	38-40	41-43	44-46	47-49	50-53	54-57

#### **COLOR INFORMATION**











True Royal PMS 7686C

White